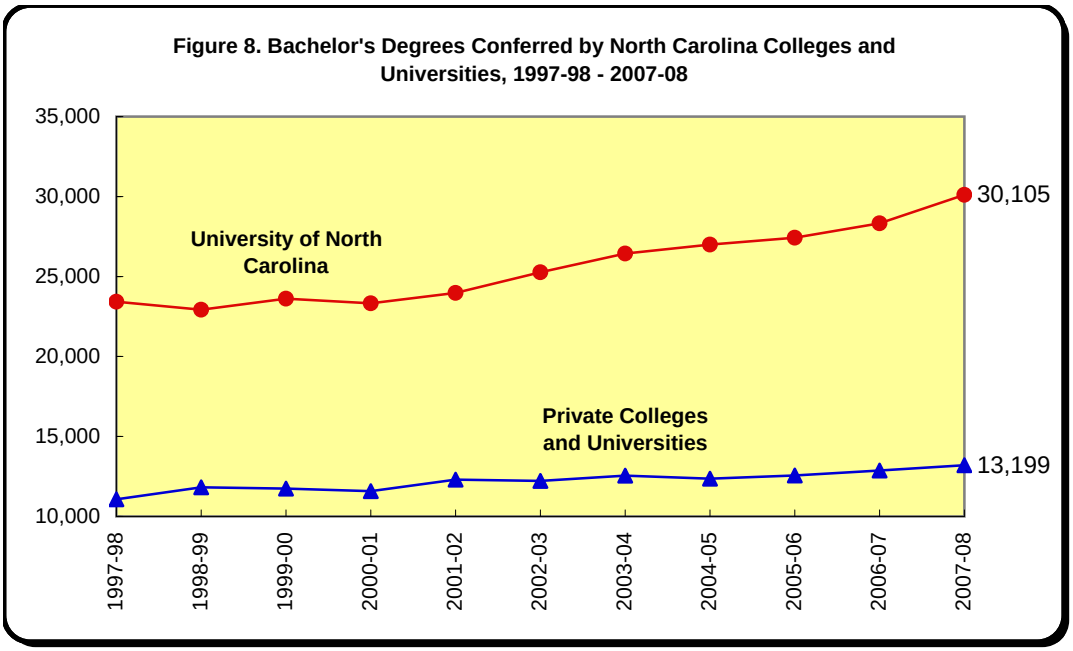
Figure 8. Bachelor's Degrees Conferred by North Carolina Colleges and Universities, 1997-98 - 2007-08
35,000
30,000
25,000
20,000
15,000
10,000
University of North Carolina
Private Colleges and Universities
30,105
13,199
1997-98
1998-99
1999-00
2000-01
2001-02
2002-03
2003-04
2004-05
2005-06
2006-07
2007-08

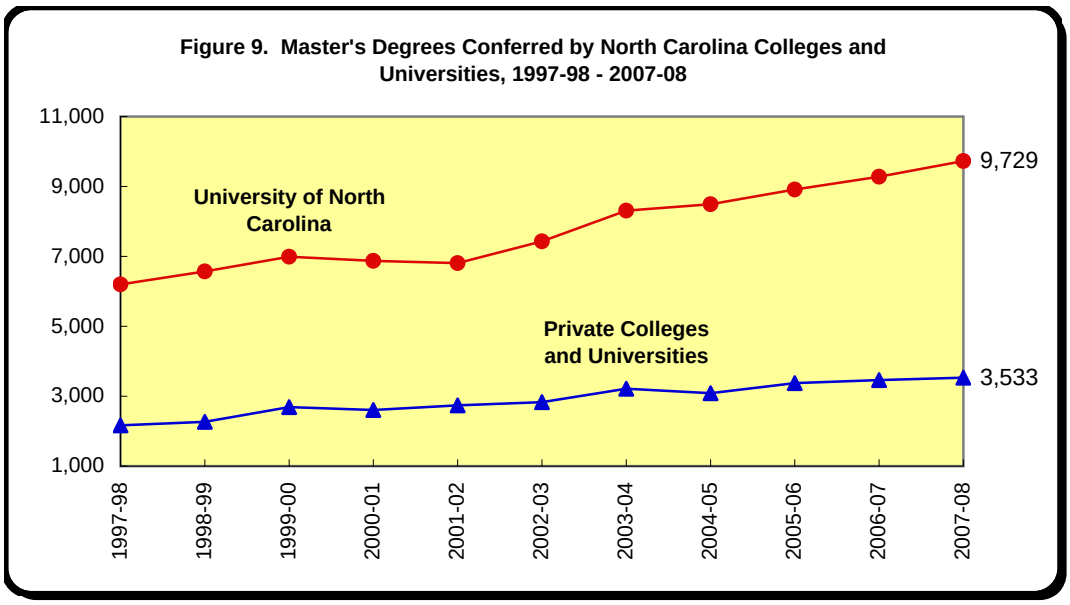
Figure 9. Master's Degrees Conferred by North Carolina Colleges and Universities, 1997-98 - 2007-08
11,000
9,000
7,000
5,000
3,000
1,000
University of North Carolina
Private Colleges and Universities
9,729
3,533
1997-98
1998-99
1999-00
2000-01
2001-02
2002-03
2003-04
2004-05
2005-06
2006-07
2007-08

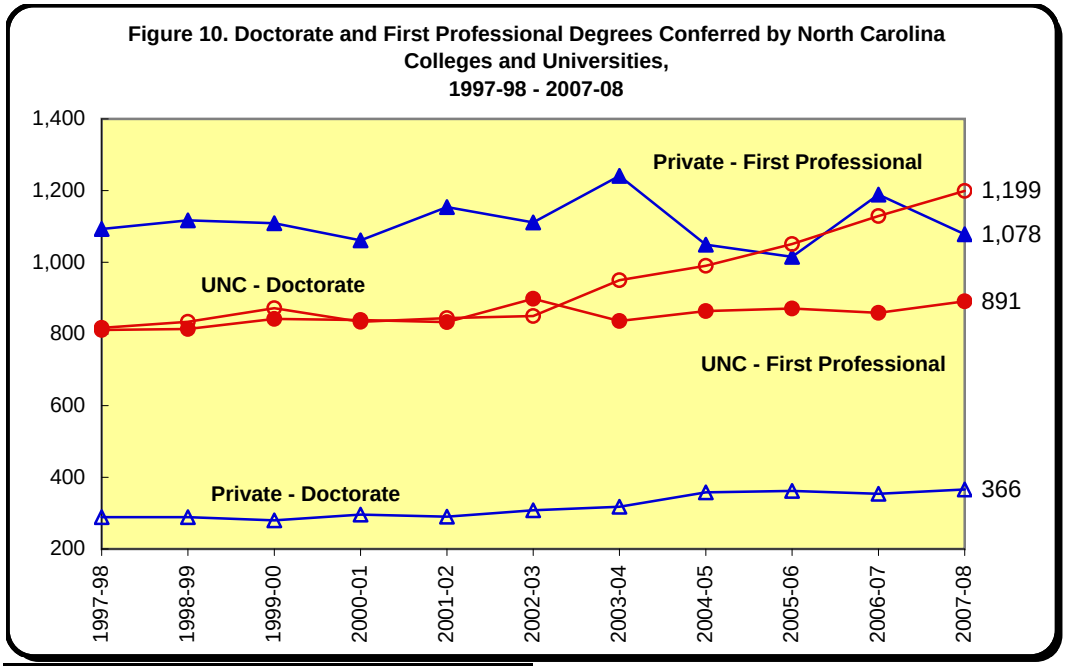
Figure 10. Doctorate and First Professional Degrees Conferred by North Carolina Colleges and Universities, 1997-98 - 2007-08
1,400
1,200
1,000
800
600
400
200
Private - First Professional
UNC - Doctorate
UNC - First Professional
Private - Doctorate
1,199
1,078
891
366
1997-98
1998-99
1999-00
2000-01
2001-02
2002-03
2003-04
2004-05
2005-06
2006-07
2007-08