The University of North Carolina Financial Aid Information



Committee on Budget and Finance June 14, 2012

Financial Aid Discussion

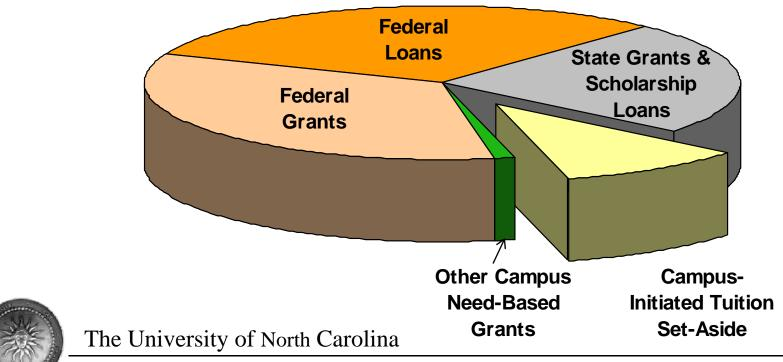
- Second in a series of conversations on Financial Aid
- Policy and budget information to be discussed include:
 - Review of April Financial Aid Presentation
 - 2012-13 Scenarios
 - BOG Discussion



Major Concepts from Previous Discussion

Need-Based Aid comes from Various Interwoven Funding Sources (Federal, State, Campus, Private)

% of Total Need-Based Aid to Resident Undergraduates (2010-11)



Major Concepts from Previous Discussion

- State Grants for North Carolinians:
 - Decrease of \$35M from 2010-11 to 2011-12
 - Approximately 9,000 fewer students received grants
 - Average grant decreased by \$250
- Campus-Initiated Tuition Set-Asides for Aid (NC Resident Undergraduates):
 - Increase of \$13.5M from 2010-11 to 2011-12
 - **❖ 1,000 fewer students received grants**
 - **❖** Average grant increased by almost \$290



Major Concepts from Previous Discussion

Recipient Demographics

- In 2010-11, 57.2% of all resident undergraduates in the University system received some type of need-based aid.
- In 2011-12, 58% of funds from the state grants went to families with incomes of \$40,000 or less, while 42% went to families with incomes above \$40,000.

(2010 NC Median Family Income = \$43,326)



State Grants for North Carolinians* (UNC Need-Based Grants)

Resident Undergraduate Students (Headcount)	2010-11	2011-12 (Estimated YTD)	Difference (Estimated)
Number of Students who Received Grants	65,993	57,000	(9,000)
Total Amount of Grants Awarded	\$162M	\$127M	(\$35M)
Average Grant per Resident UG	\$2,446	\$2,200 (est.)	(\$250)

^{*} Only resident undergraduate students taking six hours or more are eligible for this program. 2011-12 amounts are not yet finalized.



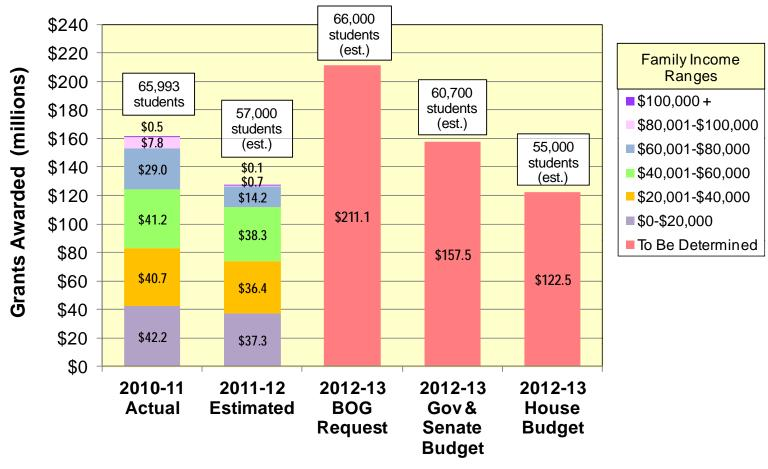
Need-Based Aid from Campus-Initiated Tuition Set-Asides

Resident Undergraduate Students		2011-12 *
(Headcount)	2010-11	(Estimated YTD)
Number of Students who Received Grants	53,645	52,592
Total Amount of Grants Awarded	\$79.1M	\$92.6M
Average Grant per Student	\$1,475	\$1,761

^{* 2011-12} amounts will increase when complete year data is available.



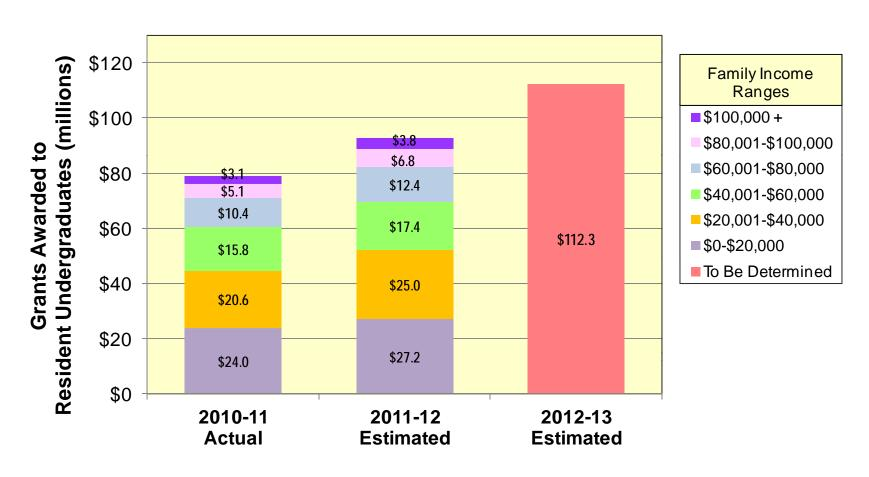
State Grants for North Carolinians (UNC Need-Based Grants)





The University of North Carolina

Need-Based Aid from Campus-Initiated Tuition Set-Asides





The University of North Carolina

2010-11 vs. 2011-12

- Overall changes for students from 2010-11 to 2011-12:
 - Costs increased
 - Federal and State grants decreased
 - Partially offset by increases in campus grants or work, but overall not to the same level as what costs increased
 - Most had an increase in loans or in need that was not met through grants or subsidized loans



State Grants for North Carolinians* (UNC Need-Based Grants)

Resident Undergraduate Students (Headcount)	2010-11	2011-12 (Estimated YTD)	2010-11 to 2011-12 Difference (Estimated)
Number of Students who Received Grants	65,993	57,000	(9,000)
Total Amount of Grants Awarded	\$162M	\$127M	(\$35M)
Average Grant per Resident Undergrad	\$2,446	\$2,200	(\$250)

^{*} Only resident undergraduate students taking six hours or more are eligible for this program. 2011-12 amounts are not yet finalized.

Resident Undergraduate Students (Headcount)	2012-13 If No Increase (Predicted)	2011-12 to 2012-13 Difference If No Increase (Predicted)	2012-13 If \$35M Increase (Predicted)	2011-12 to 2012-13 Difference If \$35M Increase (Predicted)
Number of Students who Received Grants	55,000	(2,000)	60,700	3,700
Total Amount of Grants Awarded	\$122.5M	(\$4.5M)	\$157.5M	\$30.5M
Average Grant per Resident Undergrad	\$2,150	(\$50)	\$2,585	\$385

The University of North Carolina

BOG Discussion

Any additional information needed for future discussions?

■ Goals:

- Receive feedback from BOG
- Issue guidelines for tuition and fee increases to campuses by late August/ early September; guidelines will include information regarding tuition set-asides for financial aid from CITI increases



